

Coal, Peat and Derived Fuels Leonardo Rocha Souza

Workshop on Energy Statistics for ASEAN Countries

21-23 November 2017 Kuala Lumpur, Malaysia



http://unstats.un.org/unsd/energy

Overview

- **1**. The role of coal
- 2. Coal classification
- 3. Coal transformation processes
- 4. Compiling/Reporting coal data
- 5. Concluding remarks

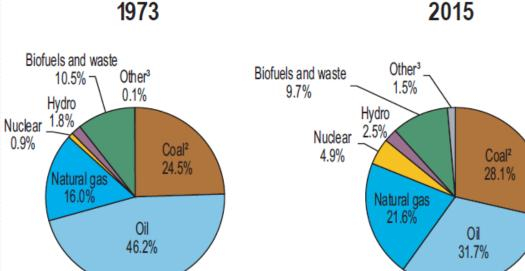
The role of coal

6 101 Mtoe

- World TES
- 2nd largest source of world's energy supply in 2015
- Largest source of electricity generation (39.3%)



• Source: IEA KWES 2017



World includes international aviation and international marine bunkers.
In these graphs, peat and oil shale are aggregated with coal.
Includes geothermal, solar, wind, tide/wave/ocean, heat and other.

13 647 Mtoe

Importance of Coal

- Abundant, cheap with low technology barriers
- Used for power generation, iron and steel production and cement manufacture
- Energy security can be enhanced with coal-to-liquids, gas or chemicals

But:

- Environmental concerns: largest CO₂ emission per unit of energy among conventional energy sources
 - Potential for development and deployment of clean coal technologies such as carbon capture and storage

SIEC Headings		
Section / Division / Group	Class	
0		Coal
01		Hard coal
011	0110	Anthracite
012		Bituminous coal
	0121	Coking coal
	0129	Other bituminous coal
02		Brown coal
021	0210	Sub-bituminous coal
022	0220	Lignite
03		Coal products
031		Coal coke
	0311	Coke oven coke
	0312	Gas coke
	0313	Coke breeze
	0314	Semi cokes
032	0320	Patent fuel
033	0330	Brown coal briquettes (BKB)
034	0340	Coal tar
035	0350	Coke oven gas
036	0360	Gas works gas
037		Recovered gases
	0371	Blast furnace gas
	0372	Basic oxvgen steel furnace gas

Coal classification

Fuel	Туре	Reporting unit		xpected calorific ue (kJ/kg, MJ/ton)	GCV estimation
Coking coal	Fossil fuels	kt		25000 - 33000	≈ NCV + 5%
Anthracite		kt	Ш	22000 - 29000	≈ NCV + 5%
Other bituminous coal		kt	Ш	22000 - 29000	≈ NCV + 5%
Sub-bituminous coal		kt	Ш	16000 - 24000	≈ NCV + 5%
Lignite		kt	Ш	5000 - 18000	≈ NCV + 5%
Peat		kt	Ш	7000 - 13000	≈ NCV + 5%
Oil Shale		kt	Ц	2500 - 12000	≈ NCV + 5%
Coal tar	Derived solid products	kt		30000 - 44000	≈ NCV + 5%
Patent fuel		kt		25000 - 32000	≈ NCV + 5%
Coke oven coke		kt		24000 - 32000	≈ NCV
Gas coke		kt		24000 - 32000	≈ NCV + 5%
ВКВ		kt		15000 - 21000	≈ NCV + 5%
Peat products		kt	U	8000 - 14000	≈ NCV + 5%
Gas works gas	Manufactured gases	ΤJ		15000 - 22000	≈ NCV + 10%
Coke oven gas		ΤJ		15000 - 22000	≈ NCV + 10%
Blast furnace gas		ΤJ		2000 - 4000	≈ NCV
Other recovered gases		TJ	U	2000 - 20000	≈ NCV

Coal classification

 Primary coal classification by physical and chemical characteristics (e.g., Calorific Value and Vitrinite mean Random Reflectance)

Coking coal	Hard Coal	Metallurgical Coal
Anthracite		Steam
Other bituminous coal		Coal
Sub-bituminous coal	Brown	
Lignite	Coal	
Peat		
Oil shale and oil sands		

Coal classification

- Peat
 - Solid fos lignite



- Oil shale and oil
 - Sedimentary reform of keroge
 - Oil <u>shale</u> may to extract shale
 - Shale <u>oil</u> shoul
- * Note that this term is also

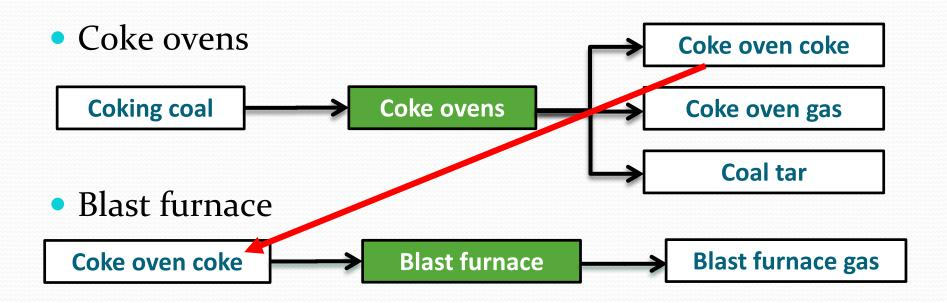


ganic matter in the oleum processed by heating

conventional oil

voirs in shale formations

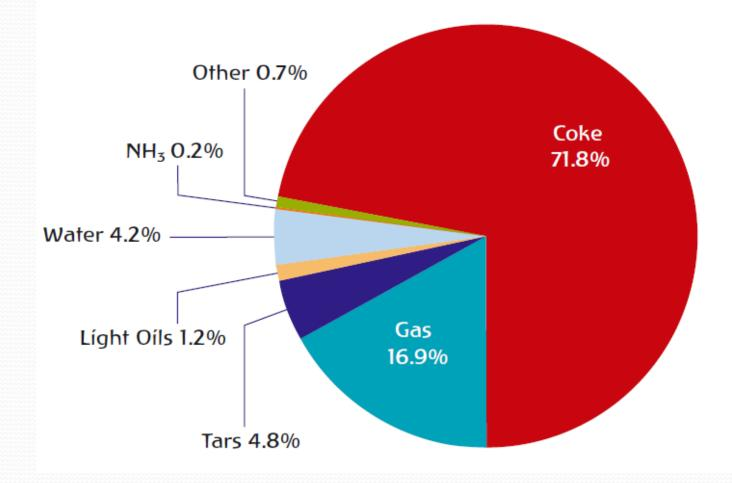
- Transformation: includes fuels used for conversion of energy (e.g., coal to electricity) or for the transformation to derived energy products (e.g., coke ovens, blast furnaces)
 - Reporting what should be transformation in final consumption affects indicators based on final consumption (such as SDG indicator 7.2.1)
- The largest consumption of coal is in electricity and heat generation
- There are several transformation processes unique to the coal sector



Gas works and coal gasification plants

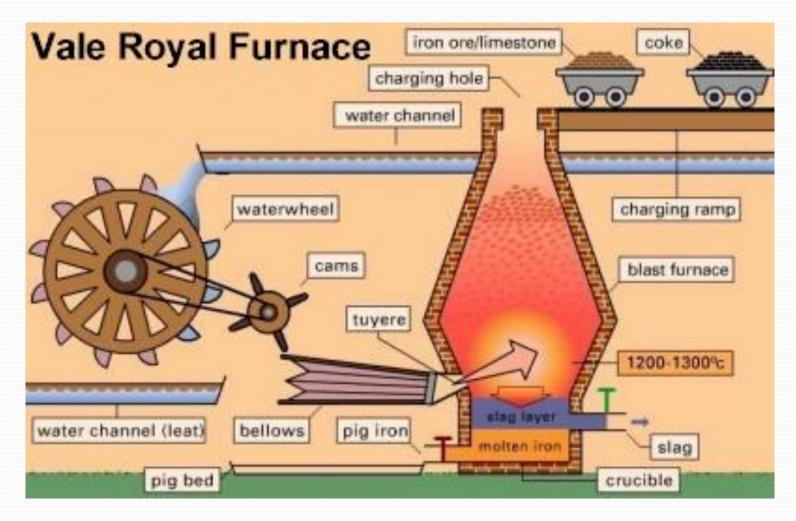


Typical mass yields from coke ovens

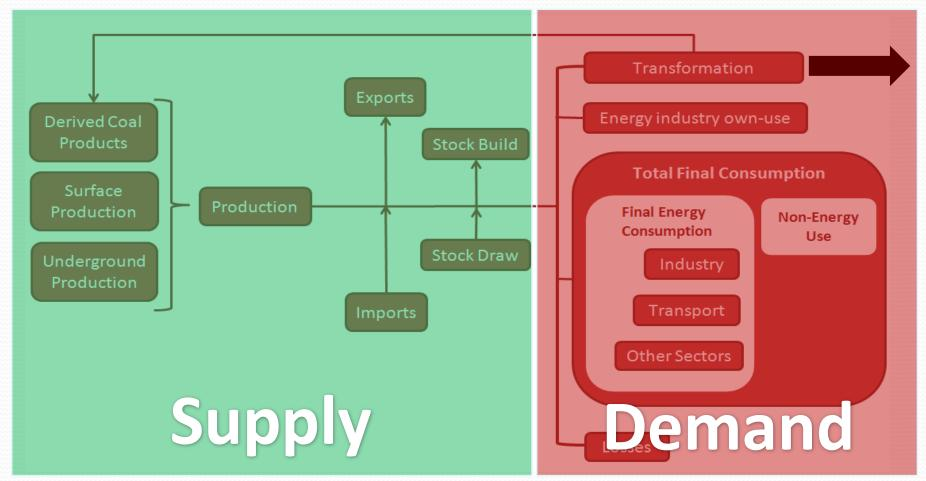








- Patent fuel: manufactured from hard coal fines with binding agent
- BKB or Brown coal briquettes: composite fuel manufactured from brown coal without binding agent
- Coal liquefaction (coal-to-liquid) plants utilize coal to create liquid fuels (diesel, naphtha, etc.).
 - The liquid fuels production must be reported as "Other hydrocarbons" (SIEC 45) together with Oil.
- Peat products: products such as peat briquettes derived directly or indirectly from peat



 Note: Some transformation outputs will be reported in other questionnaires such as electricity, oil, and natural gas.


Coal washing

- Removes ash & impurities
- Improves quality and price
- Reduces emissions



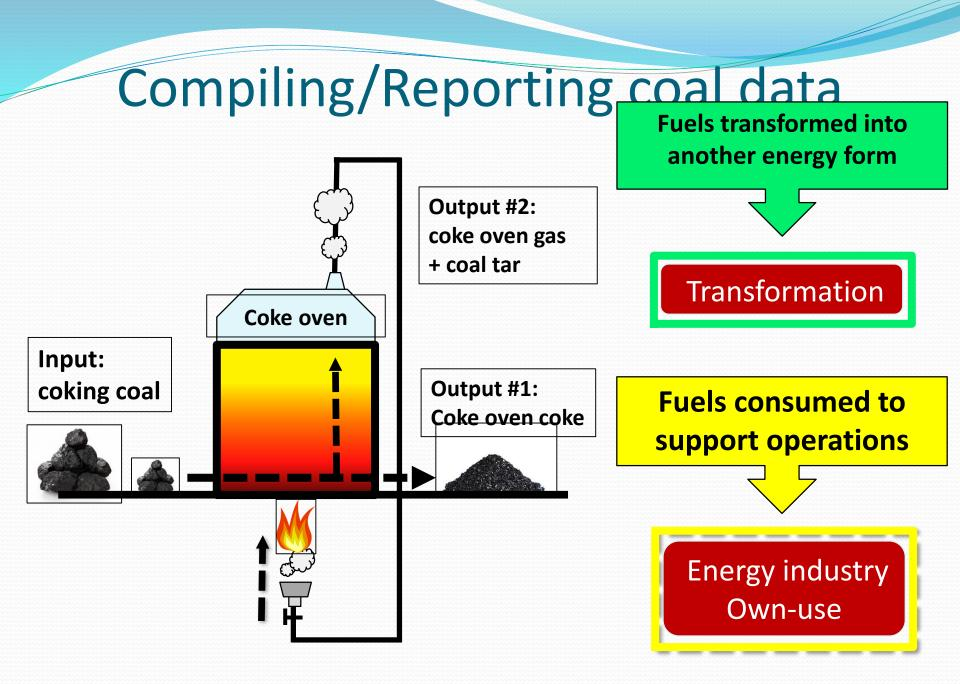
- Coal washing can significantly affect both the physical amount of coal available and its calorific value
- It is therefore very important to know <u>when</u> the quantity of coal and its NCV are measured
- Measuring these values just before a quantity of coal enters a transformation process is essential as only then the efficiency of the transformation process can be accurately calculated!

• **Colliery gas**: although a type of natural gas, it is produced from coal mines, and as such should have production quantities inquired from coal mines.





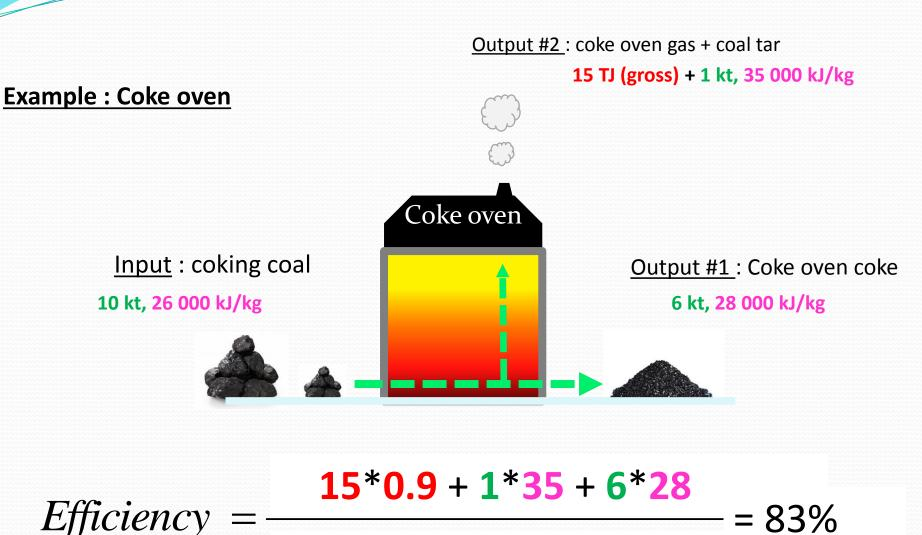
Colliery gas as a source for generating electricity at the Appin and Tower coal mines in New South Wales, Australia.



- Data quality checks:
 - Numbers (sums, signs, etc.)
 - Statistical differences
 - Time series consistency
 - Calorific values
 - Transformation efficiency
 - Comparison between tables
 - Physical vs. energy content balance
 - Comparison with other questionnaires
 - Data are complete and tell the correct story
 - Comparison with secondary and partner sources



Quality check: transformation efficiency



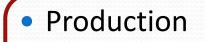
10*26

Quality check: transformation efficiency

Expected values

- Electricity plants: 10 50% depending on the fuel and main activity / autoproducer
 - Anthracite 30 40%
- CHP Plants: 30 80%
- Heat Plants: 40 100%
- Blast Furnaces: 35 45%
- Coke Ovens: 67 100% (Coke Oven Coke + Coke Oven Gas)
- Patent Fuel plants: 90 100%
- BKB: 85 100%
- Gas Works : 67 100% (Gas works Gas + Gas Coke)

 Calorific values of coal products may differ for different flows such as:



- Imports
- Exports

Domestic supply

- Used in Coke Ovens
- Used in Blast Furnaces
- Used in main Activity Plants
- Used in Industry
- For Other Uses

Statistical difference on an energy basis

Total demand

 For products classified in SIEC under Section 0 (Coal) and Section 1 (Peat), the following list of additional data items applies.

Item number	Data item
2.1	Production
2.1.1	Of which: Underground
2.1.2	Of which: Surface
2.2	Production from other sources

- Underground production: from underground mines where coal is produced by tunnelling into the earth to the coal bed.
- Surface production refers to production from surface mines.

Production from other sources consists of two components:

(a) recovered slurries, middlings and other low-grade coal products, including coal recovered from waste piles and other waste receptacles; and

(b) fuels whose production is covered in other sections of SIEC, for example, from oil products (e.g. petroleum coke addition to coking coal for coke ovens), natural gas (e.g., natural gas addition to gas works gas for direct final consumption), biofuel and waste (e.g., industrial waste as binding agent in the manufacturing of patent fuel).

Concluding remarks

- Distinction between transformation and final use (by industry – mainly metallurgical) is important:
 - Recovered gases can be used to generate electricity, for example
 - Indicators based on final energy consumption (SDG 7.2.1)
- Distinction between transformation and own use (by industry – mainly metallurgical) is important:
 - To access efficiency of the process, which in turn can be used as a data quality check
- Assessing country-specific (and flow-specific) Calorific Values important (rather than using default CVs):
 - For the construction of accurate balances and indicators
 - For the accurate assessment of efficiencies





http://unstats.un.org/unsd/energy